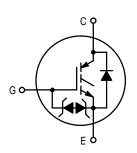
Designer's™ Data Sheet

Insulated Gate Bipolar Transistor

N-Channel Enhancement-Mode Silicon Gate

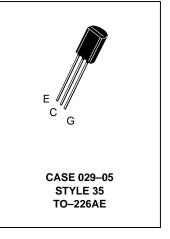
This IGBT contains a built–in free wheeling diode and a gate protection zener diodes. Fast switching characteristics result in efficient operation at higher frequencies. This device is ideally suited for high frequency electronic ballasts.

- Built-In Free Wheeling Diodes
- Built-In Gate Protection Zener Diode
- Industry Standard Package (TO92 1.0 Watt)
- High Speed E_{Off}: Typical 6.5 μJ @ I_C = 0.3 A; T_C = 125°C and dV/dt = 1000 V/ μs
- Robust High Voltage Termination
- Robust Turn-Off SOA



MGS13002D

IGBT 0.5 A @ 25°C 600 V



MAXIMUM RATINGS ($T_C = 25^{\circ}C$ unless otherwise noted)

Parameters	Symbol	Value	Unit
Collector–Emitter Voltage	VCES	600	Vdc
Collector–Gate Voltage (R_{GE} = 1.0 M Ω)	^V CGR	600	Vdc
Gate-Emitter Voltage — Continuous	V _{GES}	±15	Vdc
Collector Current — Continuous @ T _C = 25°C — Continuous @ T _C = 90°C — Repetitive Pulsed Current (1)	I _{C25} I _{C90} I _{CM}	0.5 0.3 2.0	Adc
Total Power Dissipation @ T _C = 25°C	PD	1.0	Watt
Operating and Storage Junction Temperature Range	T _J , T _{stg}	-55 to 150	°C

THERMAL CHARACTERISTICS

Thermal Resistance — Junction to Case – IGBT Thermal Resistance — Junction to Ambient	R _θ JC R _θ JA	25 125	°C/W
Maximum Lead Temperature for Soldering Purposes, 1/8" from case for 5 seconds	T_L	260	°C

UNCLAMPED DRAIN-TO-SOURCE AVALANCHE CHARACTERISTICS (T_C ≤ 150°C)

S	ingle Pulse Drain-to-Source Avalanche	E _{AS}		mJ	١
	Energy – Starting @ $T_C = 25^{\circ}C$,	125		l
	@ $T_C = 125^{\circ}C$		40		ı
	V_{CE} = 100 V, V_{GE} = 15 V, Peak IL = 2.0 A, L = 3.0 mH, R_{G} = 25 Ω				l

⁽¹⁾ Pulse width is limited by maximum junction temperature repetitive rating.

Designer's Data for "Worst Case" Conditions — The Designer's Data Sheet permits the design of most circuits entirely from the information presented. SOA Limit curves — representing boundaries on device characteristics — are given to facilitate "worst case" design.

Designer's is a trademark of Motorola, Inc.

REV 2



Cha	Symbol	Min	Тур	Max	Unit	
OFF CHARACTERISTICS						
Collector-to-Emitter Breakdown Vo (VGE = 0 Vdc, IC = 250 μAdc) Temperature Coefficient (Positive	V(BR)CES	600 —	680 0.7	_ _	Vdc V/°C	
Zero Gate Voltage Collector Current (VCE = 600 Vdc, VGE = 0 Vdc) (VCE = 600 Vdc, VGE = 0 Vdc, TC = 125°C)		ICES	_ _	0.1 5.0	5.0 50	μAdc
Gate-Body Leakage Current (VGE	= ±15 Vdc, V _{CE} = 0 Vdc)	IGES	_	10	100	μAdc
ON CHARACTERISTICS						
Collector-to-Emitter On-State Volt (VGE = 15 Vdc, IC = 0.3 Adc) (VGE = 15 Vdc, IC = 0.3 Adc, TC	VCE(on)	_	1.6 1.5	2.0 —	Vdc	
Gate Threshold Voltage (V _{CE} = V _{GE} , I _C = 250 μAdc) Threshold Temperature Coefficient (Negative)		VGE(th)	3.5 —	— 6.0	6.0 —	Vdc mV/°C
Forward Transconductance (VCE =	= 10 Vdc, I _C = 0.5 Adc)	9fe	0.3	0.42	_	Mhos
DYNAMIC CHARACTERISTICS						
Input Capacitance		C _{ies}	_	75	100	pF
Output Capacitance	(V _{CE} = 20 Vdc, V _{GE} = 0 Vdc, f = 1.0 MHz)	C _{oes}	_	11	20	
Transfer Capacitance	,,	C _{res}	_	1.6	5.0	
DIODE CHARACTERISTICS						
Diode Forward Voltage Drop (IEC = 0.3 Adc) (IEC = 0.3 Adc, T _C = 125°C) (IEC = 0.1 Adc) (IEC = 0.1 Adc, T _C = 125°C)		VFEC	_ _ _ _	5.0 5.2 2.3 2.3	6.0 — 3.0 —	Vdc
Reverse Recovery Time	(I _F = 0.4 Adc, V _R = 300 Vdc,	t _{rr}	_	150	_	ns
Reverse Recovery Stored Charge	dIF/dt = 10 A/μs)	Q _{RR}	_	35	_	μС
SWITCHING CHARACTERISTICS ⁽¹)		•			
Turn-Off Delay Time	(V _{CC} = 300 Vdc, I _C = 0.4 Adc,	td(off)	_	28	_	ns
Fall Time	$V_{GE} = 15 \text{ Vdc}, L = 3.0 \text{ mH}, R_{G} = 25 \Omega,$ $T_{C} = 25^{\circ}\text{C}, \text{ dV/dt} = 1000 \text{ V/}\mu\text{s})$	t _f	_	150	_]
Turn-Off Switching Loss	Energy losses include "tail"	E _{off}	_	3.25	_	μJ
Turn-Off Delay Time	(V _{CC} = 300 Vdc, I _C = 0.4 Adc,	td(off)	_	21	_	ns
Fall Time	V _{GE} = 15 Vdc, L = 3.0 mH, R _G = 25 Ω, T _C = 125°C, dV/dt = 1000 V/μs)		_	280	_	1
Turn-Off Switching Loss	Energy losses include "tail"	E _{off}	_	8.0	_	μJ
Gate Charge	(V _{CC} = 300 Vdc, I _C = 0.3 Adc, V _{GE} = 15 Vdc)	QT	_	6.4	_	nC

⁽¹⁾ Pulse Test: Pulse Width \leq 300 μ s, Duty Cycle \leq 2%.

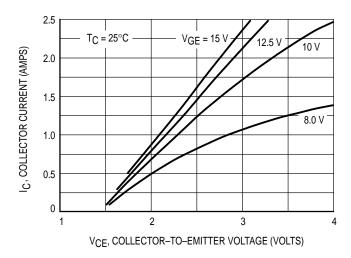


Figure 1. Saturation Characteristics

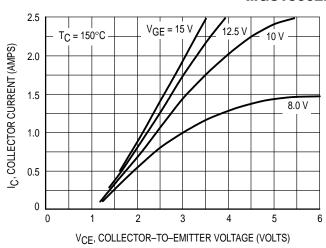


Figure 2. Saturation Characteristics

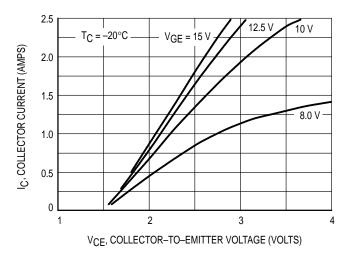


Figure 3. Saturation Characteristics

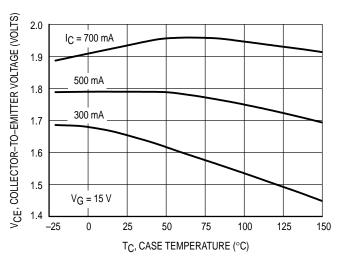


Figure 4. Collector–To–Emitter Saturation Voltage versus Case Temperature

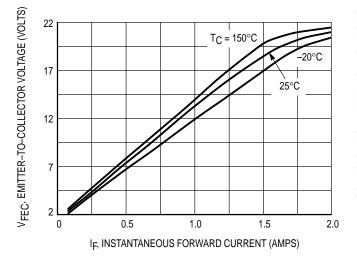


Figure 5. Diode Forward Voltage Drop

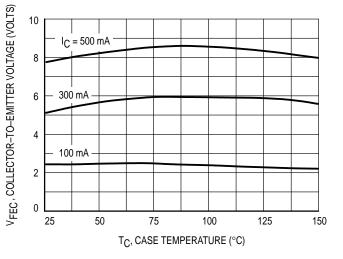


Figure 6. Diode Forward Voltage versus Case Temperature

MGS13002D

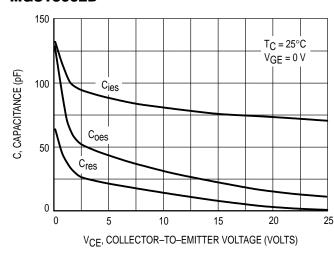


Figure 7. Capacitance Variation

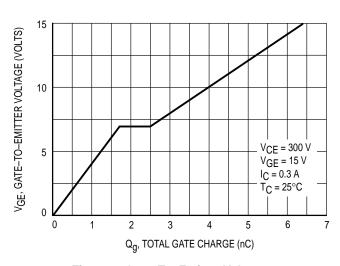


Figure 8. Gate-To-Emitter Voltage versus
Total Charge

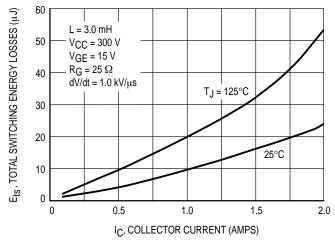


Figure 9. Total Switching Losses versus Collector Current

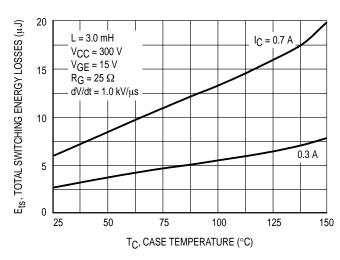


Figure 10. Total Switching Losses versus

Case Temperature

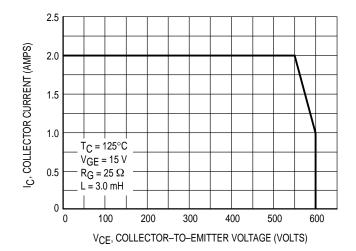


Figure 11. Minimum Turn-Off Safe Operating Area

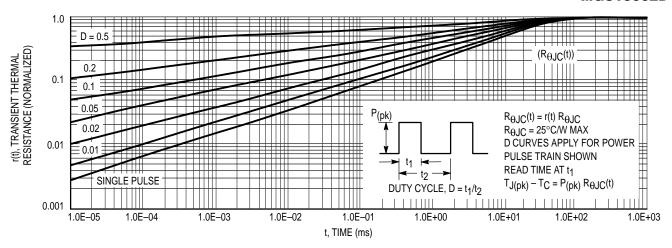
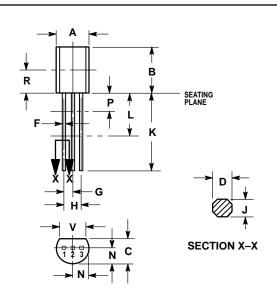


Figure 12. Typical Thermal Response

PACKAGE DIMENSIONS



CASE 029-05 TO-226AE **ISSUE AD**

NOTES

- 1. DIMENSIONING AND TOLERANCING PER ANSI Y14.5M, 1982.
- 2. CONTROLLING DIMENSION: INCH.
- 3. CONTOUR OF PACKAGE BEYOND DIMENSION R IS UNCONTROLLED.
- 4. DIMENSION F APPLIES BETWEEN P AND L. DIMENSIONS D AND J APPLY BETWEEN L AND K MIMIMUM. LEAD DIMENSION IS UNCONTROLLED IN P AND BEYOND DIMENSION K MINIMUM.

	INC	HES	MILLIN	IETERS	
DIM	MIN	MAX	MIN	MAX	
Α	0.175	0.205	4.44	5.21	
В	0.290	0.310	7.37	7.87	
C	0.125	0.165	3.18	4.19	
ם	0.018	0.022	0.46	0.56	
F	0.016	0.019	0.41	0.48	
G	0.045	0.055	1.15	1.39	
Н	0.095	0.105	2.42	2.66	
J	0.018	0.024	0.46	0.61	
K	0.500		12.70		
L	0.250		6.35		
N	0.080	0.105	2.04	2.66	
Р		0.100		2.54	
R	0.135		3.43		
٧	0.135		3.43		

STYLE 35: PIN 1. GATE

2. COLLECTOR

3. EMITTER

Motorola reserves the right to make changes without further notice to any products herein. Motorola makes no warranty, representation or guarantee regarding the suitability of its products for any particular purpose, nor does Motorola assume any liability arising out of the application or use of any product or circuit, and specifically disclaims any and all liability, including without limitation consequential or incidental damages. "Typical" parameters which may be provided in Motorola data sheets and/or specifications can and do vary in different applications and actual performance may vary over time. All operating parameters, including "Typicals" must be validated for each customer application by customer's technical experts. Motorola does not convey any license under its patent rights nor the rights of others. Motorola products are not designed, intended, or authorized for use as components in systems intended for surgical implant into the body, or other applications intended to support or sustain life, or for any other application in which the failure of the Motorola product could create a situation where personal injury or death may occur. Should Buyer purchase or use Motorola products for any such unintended or unauthorized application, Buyer shall indemnify and hold Motorola and its officers, employees, subsidiaries, affiliates, and distributors harmless against all claims, costs, damages, and expenses, and reasonable attorney fees arising out of, directly or indirectly, any claim of personal injury or death associated with such unintended or unauthorized use, even if such claim alleges that Motorola was negligent regarding the design or manufacture of the part. Motorola and (M) are registered trademarks of Motorola, Inc. Motorola, Inc. is an Equal Opportunity/Affirmative Action Employer.

Mfax is a trademark of Motorola, Inc.

How to reach us:

USA/EUROPE/Locations Not Listed: Motorola Literature Distribution; P.O. Box 5405, Denver, Colorado 80217. 1-303-675-2140 or 1-800-441-2447

JAPAN: Nippon Motorola Ltd.: SPD, Strategic Planning Office, 141, 4-32-1 Nishi-Gotanda, Shagawa-ku, Tokyo, Japan. 03-5487-8488

Customer Focus Center: 1-800-521-6274

Mfax™: RMFAX0@email.sps.mot.com - TOUCHTONE 1-602-244-6609 - US & Canada ONLY 1-800-774-1848 Motorola Fax Back System

ASIA/PACIFIC: Motorola Semiconductors H.K. Ltd.; 8B Tai Ping Industrial Park, 51 Ting Kok Road, Tai Po, N.T., Hong Kong. 852–26629298

- http://sps.motorola.com/mfax/

HOME PAGE: http://motorola.com/sps/



 \Diamond MGS13002D/D